

### John Eklund State Senator, 18th District

Senate Building 1 Capitol Square Columbus, Ohio 43215 Phone: 614.644.7718 Eklund@ohiosenate.gov

### Committees:

Ways and Means, Chair Finance Judiciary Public Utilities Rules and Reference Finance Sub-Committee: General Government

Senator John Eklund – Sponsor Testimony Senate Bill 341 Senate Judiciary Committee December 5, 2018

Good Morning Chairman Bacon, Vice-Chair Dolan, Ranking Member Thomas, and members of the committee. Thank you for the opportunity to give sponsor testimony on Senate Bill 341 and to encourage your support on this legislation.

Why would we develop and enact legislation to reform Ohio's drug sentencing laws? To me, the fundamental reason lies in a concept that should be a bedrock principle of legislating, but sadly is not so much so. It is the concept of critical self-evaluation, a process by which one examines what they have done, or not done, and how in order to assess whether it is serving the intended purpose.

We often hear opponents to legislation repeat the mantra that the bill they oppose will have "unintended consequences." Rarely, in my view, can one predict a parade of horribles with the degree of certainty advocates sometimes profess. But, when we've already done something we very often do have at our disposal the tools necessary to determine, in retrospect, whether or not it was a good idea that works without adverse consequences.

In the area of criminal sentencing, particularly on drug crimes, we have lived the future results of past policy decisions and while it might be hyperbolic to say that it is dystopian, in many respects it's getting close to it.

You've heard many of the numbers and in the course of this exercise you'll hear them again. Intractably high prison and jail populations; 25% of people sent to prison are going to serve less than a year; the number one offense for which Ohioans go to prison is drug possession, almost \$2 billion budgeted to operate prisons in Ohio.

Too often our criminal sentencing scheme removes legitimate discretion from judges, and mandates ever-increasing prison terms for people who need treatment much more than they need punishment (notwithstanding that we now have analysis tools to identify who they are and new ways to treat them).

I applaud you all for your support of criminal justice reform efforts we have undertaken over the years. But while our efforts have been purposeful, at times they have been

e orbitalni i

intermittent while the flow of new bills that criminalize heretofore non-criminal behavior and enhance penalties continues, persistent and unabated.

What we need is sentencing reform that does what does what it is meant to do – punish those who are dangerous and treat those who we're simply mad at. It will take an effort informed by policies that recognize our primary obligation to protect Ohio's citizens, to promote the physical and mental well-being of everyone, to be fiscally responsible and to enhance opportunities for rehabilitation and redemption.

Our challenge will be to do so in a manner that maximizes freedom in a system of ordered liberty, and I know we can meet that challenge.

Thank you for the opportunity to provide testimony on SB 341, and I will be glad to answer any questions you may have.

# TESTIMONY OF CITY ATTORNEY ZACH KLEIN ON SUB. SB 341 BEFORE THE OHIO SENATE JUDICIARY COMMITTEE

Chair Kevin Bacon, Vice-Chair Matt Dolan, honorable members of the Senate Judiciary Committee, thank you for welcoming me here to provide proponent testimony in support of the criminal justice reforms envisioned in Substitute Senate Bill 341.

I'm Zach Klein, the Columbus City Attorney. My office is responsible for prosecuting all criminal misdemeanors in the City of Columbus. That's approximately 21,000 cases per year. I appreciate the opportunity to be here today to discuss our bipartisan effort to make critical and necessary changes to improve Ohio's drug laws.

Issue 1, while hotly debated throughout this past campaign cycle, was the catalyst for an extremely important conversation in our communities about the need to improve our criminal justice system.

This past summer, while the political debate over Issue 1 heated up, Franklin County Prosecutor Ron O'Brien and I met to discuss how the passage of the ballot initiative would impact both of our offices. During this meeting, we realized a shared vision for reforming our drug laws so that they are reflective of the need to treat addiction through treatment, not incarceration. Together, we drafted a pragmatic, alternative proposal which we believe addresses the important aspects of Issue 1, but removes the negative consequences that Issue 1 carried with it. I want to be clear: our draft proposal and thoughts surrounding pragmatic and effective reform is not Issue 1, in legislative form.

We believe real and substantive reform must include the following concepts:

- Reducing most fourth- and fifth-degree felony drug possession charges to a misdemeanor. Fentanyl, carfentanil and date rape drugs should remain felony offenses.
- Creating a presumption that those convicted of misdemeanor drug possession receive treatment and probation, but maintaining judicial discretion to rebut that presumption if the person struggling with addiction refuses treatment.
- Allowing those currently charged, on probation with an old F4/F5, or in prison for fourth- and fifth-degree drug possession convictions to reclassify their conviction to match the new misdemeanor.
- For those with previous F4/F5 convictions to, at a minimum, seal those convictions, or ideally
  petition the court to reclassify their conviction to match the newly downgraded misdemeanor
  offense.
- Eliminating mandatory prison sentences except for major drug offenders. There would be an exception for those convicted of the major drug offender specification sometimes referred to as the drug kingpin law for running a large-scale drug operation.

The concepts in this proposal address every single public criticism brought forth by the opponents of Issue 1. These are legislative changes as opposed to enshrining these concepts in Ohio's constitution; the proposal ensures that fentanyl remains a felony, along with date rape drugs; and it maintains judicial

discretion and integrity of drug courts. It also removes the possibility of "good time credit" for child pornographers and human traffickers, who do not need to get out of their prison sentence early.

The reality is the status quo is not working for anyone. Too many people are dying every single day as the number of daily overdoses continues to rise. Our prisons are overcrowded, and too many lives are being destroyed with excessive felony convictions.

The importance of making these changes to our criminal cannot be overstated. They maintain judicial discretion in ordering additional treatment or incarceration for repeat offenders, but also give people the opportunity to seal their records from felony convictions—which we know are enormous barriers for those seeking housing and employment.

It is important to recognize that drug and addiction issues are not new. In fact, addiction has plagued communities of color and rural America for decades and attention to this was largely ignored, with the exception of strengthening our laws to increase incarceration. To put plainly, the war on drugs has been an abysmal failure, and in order to move forward, we must face the fact these policies have been hurting communities around the state for many, many generations.

But now we have the opportunity to embark on a different path: one which enables us to come together as a state, and make our system more just and effective. These reforms will ultimately get more folks into addiction and mental health treatment that desperately need it.

Most of you know, Ron and I were former political opponents—he beat me in the County Prosecutor race just two years ago. I'm encouraged that the Senate leadership has also expressed the shared desire to set our political differences aside, come together to draft this drug reform policy, and accomplish real change for our criminal justice system. I encourage this committee to join us in this bipartisan effort, because the need for change in Ohio is frankly much too great. I truly believe that Ohio has an opportunity to be a national leader in criminal justice reform, and I look forward to supporting this work in any way that I can.

Thank you.

Zach Klein Columbus City Attorney



## Ohio Judicial Conference

The Voice of Ohio Judges

## Senate Judiciary Committee Paul Pfeifer Proponent Testimony on Senate Bill 341

Chairman Bacon, Vice Chair Dolan, Ranking Member Thomas, and members of the Senate Judiciary Committee:

I am pleased to be able to offer testimony on SB 341. This short bill conveys an extremely important goal for the coming General Assembly; a goal that is no small feat because of the complexity of our current drug laws, the vastness of the opioid crisis, and the multitude of factors that need to be considered at every turn.

Often, the public does not know everything its government does, and the rhetoric around Issue 1 proved that to be the case. Despite claims to the contrary, the legislature has repeatedly worked on important criminal justice reform. The work of the Criminal Recodification Committee, in particular, has not been shelved. Rather, it presents probably one of the best currently available frameworks from which to build a drug reform policy in Ohio.

I applaud the sponsors of this bill, Senator Eklund and Senate President Obhof for committing to drug reform and for doing it in a measured, thoughtful way. The judiciary strongly supports a system that helps rehabilitate people. The judiciary supports a thoughtful approach that considers harshness of a sentence, eligibility for diversion, access to evidence-based treatment, and ability to overcome collateral consequences.

Some of the perceived consensus objectives within the judiciary are:

- 1) To strengthen methods, tools and tactics to interrupt the flow of illegal and dangerous drugs of abuse into our communities.
- 2) To enhance the knowledge, science, training, capacity and quality of treatment for drug addiction across Ohio, especially in communities having limited local addiction services.
- 3) To expand the options for courts to guide addicts into appropriate recovery paths after professional assessment.
- 4) To lower the barriers to employment and housing for addicts that have demonstrated a commitment to winning their daily lifetime struggle to maintain abstinence.

I have included some data with my testimony – it helps underscore how thorny this issue is. Thank you for considering the input of the Ohio Judicial Conference.



### **NEWS RELEASE**

John R. Kasich, Governor Lance Himes, Director of Health

#### FOR IMMEDIATE RELEASE

September 27, 2018

Contacts: ODH Office of Communications (614) 644-8562
OhioMHAS Office of Communications (614) 728-5090

## Annual Drug Overdose Report Shows Eight-Year Low in Prescription Opioid Deaths and Four-Year Low in Heroin Deaths in Ohio

Deadly Fentanyl Mixed And Used With Other Street Drugs Now Fueling Increases

COLUMBUS – Prescription opioid-related overdose deaths have reached an eight-year low and heroin-related overdose deaths are at a four-year low, according to a new report released by the Ohio Department of Health (ODH). Illegally produced fentanyl which is being mixed and used with other street drugs such as cocaine, heroin and psychostimulants like methamphetamine is now driving Ohio's unintentional overdose deaths – 4,854 in 2017.

The report also revealed that the number of overdose deaths declined during the second half of 2017 by 23 percent.

"The good news is Ohio is seeing significant progress in reducing the number of prescription opioids available for abuse, and as a result, prescription opioid-related overdose deaths that don't also involve fentanyl are at their lowest level since 2009," said Ohio Department of Mental Health and Addiction Services Director Mark Hurst, M.D. "This progress is significant because prescription opioid abuse is frequently a gateway to heroin and fentanyl use."

"While data shows us that Ohio's efforts to curb prescription opioid abuse are working, the driving force today in Ohio's ever-changing opioid epidemic is deadly fentanyl being used with other street drugs like cocaine and methamphetamine," said ODH Director Lance Himes.

In 2017, illegally produced fentanyl and related drugs like carfentanil, which are opioids, were involved in 71 percent of all unintentional overdose deaths. By comparison, fentanyl was involved in 58 percent of all overdose deaths in 2016, 38 percent in 2015, and 20 percent in 2014.

Ohio saw 1,540 cocaine-related overdose deaths in 2017, compared to 1,109 in 2016 – a 39 percent increase. Data showed 537 overdose deaths involving psychostimulants like methamphetamine in 2017, compared to 233 in 2016 - a 130 percent increase.

The number of prescription opioid-related overdose deaths declined 7 percent from 2016 to 2017, and declined nearly 28 percent from 2011 to 2017. This decline in prescription opioid deaths corresponded with Ohio's efforts to reduce the prescription opioid supply available for diversion, which has included putting in place prescribing guidelines, strengthening prescription drug monitoring, stepping up enforcement efforts and developing new regulations for drug wholesalers. As a result of these efforts and strong participation from the medical community, opioid prescribing declined for a fifth consecutive year in 2017. Between 2012 and 2017, the total number of opioids dispensed to Ohio patients declined by 225 million doses, or 28 percent. During that same timeframe, there was an 88 percent decrease in the number of people engaged in the practice of doctor-shopping for prescription opioids.

The State of Ohio is investing more than \$1 billion each year to help battle drug abuse and addiction at the state and local levels by:

- Sponsoring community rapid response teams to follow up with individuals who survive a drug overdose to seek to connect them to treatment
- Increasing the number of medical professionals qualified to prescribe medication-assisted treatment, the gold standard for treating opioid use disorder
- Expanding local prescription drug overdose prevention initiatives
- Pursuing scientific breakthroughs to battle drug abuse and addiction
- Expanding access to the opioid overdose reversal drug naloxone to save lives
- Implementing common sense reforms to prevent pain medication abuse
- Expanding data and tools available in Ohio's prescription drug reporting and monitoring program known as OARRS used by opioid prescribers and pharmacists to enhance patient safety
- Providing funding to support toxicology screenings during Ohio coroner drug overdose investigations
- Educating prescribers and patients on how to safely manage pain and prevent pain medication abuse

The complete ODH report on 2017 drug overdose deaths is available <a href="here">here</a>, along with details about Ohio's comprehensive efforts combating drug abuse and overdose deaths, key initiatives to combat prescription opioid abuse, and a timeline of 2011-2018 key initiatives.

###

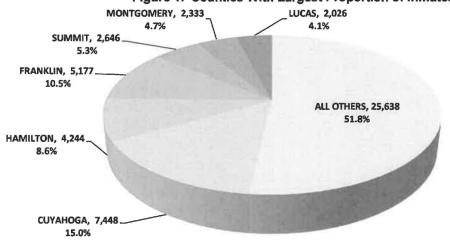
| JANUARY 2018 CENSUS OF<br>DEMOGRAPHIC              |              |        |       | ON,    |        |        |
|--|--------------|--------|-------|--------|--------|--------|
| MALE = 45,439 (91.8%) FEMALE = 4,073 (8.2%)        | TOTAL = 49,5 | 12     |       |        |        |        |
| OHIO COUNTIES WITH THE HIGHEST NUMBER OF           | MAL          |        | FEMA  |        | TOTA   |        |
| COMMITTED INMATES                                  | N            | %      | N     | %      | N      | 9/0    |
| Cuyahoga   | 7069         | 15.56  | 379   | 9.31   | 7,448  | 15.04  |
| Franklin   | 4870         | 10.72  | 307   | 7.54   | 5,177  | 10.46  |
| Hamilton   | 3994         | 8.79   | 250   | 6.14   | 4,244  | 8.57   |
| Summit   | 2436         | 5.36   | 210   | 5.16   | 2,646  | 5.34   |
| Montgomery   | 2178         | 4.79   | 155   | 3.81   | 2,333  | 4.71   |
| Lucas  | 1927         | 4.24   | 99    | 2.43   | 2,026  | 4.09   |
| All Others   | 22965        | 50.54  | 2673  | 65.63  | 25,638 | 51.78  |
| TOTAL  | 45,439       | 100.00 | 4,073 | 100.00 | 49,512 | 100.00 |
| RACE/ETHNICITY OF INCARCERATED OFFENDERS           | MAL          | E      | FEMA  | LE     | TOTA   | \L     |
|  | N            | %      | N     | %      | N      | %      |
| Black  | 21338        | 46.96  | 1030  | 25.29  | 22,368 | 45.18  |
| White  | 22409        | 49.32  | 2988  | 73.36  | 25,397 | 51.29  |
| Hispanic   | 1,284        | 2.83   | 36    | 0.88   | 1,320  | 2.67   |
| White Hispanic                                     | 271          | 0.60   | 16    | 0.39   | 287    | 0.58   |
| Black Hispanic                                     | 46           | 0.10   | 1     | 0.02   | 47     | 0.09   |
| Other Hispanic (Race Not Specified)                | 967          | 2.13   | 19    | 0.47   | 986    | 1.99   |
| Native American                                    | 76           | 0.17   | 5     | 0.12   | 81     | 0.16   |
| Asian  | 57           | 0.13   | 8     | 0.20   | 65     | 0.13   |
| Other  | 275          | 0.61   | 6     | 0.15   | 281    | 0.13   |
| TOTAL  | 45,439       | 100.00 | 4,073 | 100.00 | 49,512 | 100.00 |
| TOTAL  | 45,455       | 100.00 | 4,013 | 100.00 | 43,312 | 100.00 |
| AGE OF INCARCERATED OFFENDERS                      | MAL          |        | FEMA  |        | TOTA   |        |
| 1F 10  | N 540        | %      | N     | %      | N      | %      |
| 15-19  | 513          | 1.13   | 16    | 0.39   | 529    | 1.07   |
| 20-24  | 5148         | 11.33  | 443   | 10.88  | 5,591  | 11.29  |
| 25-29  | 7927         | 17.45  | 869   | 21.34  | 8,796  | 17.77  |
| 30-34  | 7282         | 16.03  | 848   | 20.82  | 8,130  | 16.42  |
| 35-39  | 6698         | 14.74  | 725   | 17.80  | 7,423  | 14.99  |
| 40-44  | 4863         | 10.70  | 411   | 10.09  | 5,274  | 10.65  |
| 45-49  | 4155         | 9.14   | 309   | 7.59   | 4,464  | 9.02   |
| 50-54  | 3275         | 7.21   | 224   | 5.50   | 3,499  | 7.07   |
| 55-59  | 2514         | 5.53   | 126   | 3.09   | 2,640  | 5.33   |
| 60 And Over  | 3064         | 6.74   | 102   | 2.50   | 3,166  | 6.39   |
| TOTAL  | 45,439       | 100.00 | 4,073 | 100.00 | 49,512 | 100.00 |
| MEANIAGE   |              |        |       |        | 07.00  |        |
| MEAN AGE   | 38.12        |        | 35.51 |        | 37.90  |        |
| MEDIAN AGE   | 36.00        |        | 34.00 |        | 36.00  |        |
| MOST SERIOUS COMMITMENT OFFENSE TYPE               | MALI         | E      | FEMA  | LE     | TOTA   | L      |
|  | N            | 0/0    | N     | %      | N      | %      |
| Crimes Against Persons (Sex Offenses Not Included) | 20191        | 44.44  | 1537  | 37.74  | 21,728 | 43.88  |
| Sex Offenses                                       | 7685         | 16.91  | 140   | 3.44   | 7,825  | 15.80  |
| Drug Offenses                                      | 6290         | 13.84  | 1080  | 26.52  | 7,370  | 14.89  |
| Burglary Offenses                                  | 5331         | 11.73  | 436   | 10.70  | 5,767  | 11.65  |
| Against Justice/Public Administration              | 1913         | 4.21   | 372   | 9.13   | 2,285  | 4.62   |
| Property Offenses                                  | 1363         | 3.00   | 304   | 7.46   | 1,667  | 3.37   |
| Firearm Offenses                                   | 1586         | 3.49   | 43    | 1.06   | 1,629  | 3.29   |
| Fraud Offenses                                     | 661          | 1.45   | 131   | 3.22   | 792    | 1.60   |
| Motor Vehicle Offenses                             | 411          | 0.90   | 29    | 0.71   | 440    | 0.89   |
| Miscellaneous                                      | 8            | 0.02   | 1     | 0.02   | 9      | 0.02   |
| TOTAL  | 45,439       | 100.00 | 4,073 | 100.00 | 49,512 | 100.00 |

### OHIO DEPARTMENT OF REHABILITATION AND CORRECTION JANUARY 2018 INSTITUTIONAL CENSUS

|             | INCARCER | RATED OF | FENDER'S | COUNTY | OF COMM | ITMENT | BY GENDE | R AND R | ACE - JAN | IUARY 2 | 018    |          |
|-------------|----------|----------|----------|--------|---------|--------|----------|---------|-----------|---------|--------|----------|
| OHIO COUNTY | MAI      | .E       | FEM/     | LE     | BLAC    | CK     | WHI      | TE      | OTHE      | R*      | COUNTY | PERCENT  |
|             | N        | %        | N        | %      | N       | %      | N        | %       | N         | %       | TOTAL  | OF TOTAL |
| ADAMS       | 144      | 0.29     | 25       | 0.05   | 8       | 0.02   | 161      | 0.33    | 0         | 0.00    | 169    | 0.34     |
| ALLEN       | 502      | 1.01     | 42       | 0.08   | 300     | 0.61   | 230      | 0.46    | 14        | 0.03    | 544    | 1.10     |
| ASHLAND     | 181      | 0.37     | 19       | 0.04   | 15      | 0.03   | 181      | 0.37    | 4         | 0.01    | 200    | 0.40     |
| ASHTABULA   | 415      | 0.84     | 47       | 0.09   | 96      | 0.19   | 344      | 0.69    | 22        | 0.04    | 462    | 0.93     |
| ATHENS      | 268      | 0.54     | 34       | 0.07   | 31      | 0.06   | 266      | 0.54    | 5         | 0.01    | 302    | 0.61     |
| AUGLAIZE    | 132      | 0.27     | 27       | 0.05   | 10      | 0.02   | 147      | 0.30    | 2         | 0.00    | 159    | 0.32     |
| BELMONT     | 235      | 0.47     | 27       | 0.05   | 57      | 0.12   | 200      | 0.40    | 5         | 0.01    | 262    | 0.53     |
| BROWN       | 251      | 0.51     | 55       | 0.11   | 13      | 0.03   | 291      | 0.59    | 2         | 0.00    | 306    | 0.62     |
| BUTLER      | 1271     | 2.57     | 126      | 0.25   | 437     | 0.88   | 887      | 1.79    | 73        | 0.15    | 1,397  | 2.82     |
| CARROLL     | 50       | 0.10     | 5        | 0.01   | 1       | 0.00   | 53       | 0.11    | 1         | 0.00    | 55     | 0.11     |
| CHAMPAIGN   | 176      | 0.36     | 31       | 0.06   | 18      | 0.04   | 185      | 0.37    | 4         | 0.01    | 207    | 0.42     |
| CLARK       | 737      | 1.49     | 66       | 0.13   | 327     | 0.66   | 459      | 0.93    | 17        | 0.03    | 803    | 1.62     |
| CLERMONT    | 694      | 1.40     | 89       | 0.18   | 66      | 0.13   | 705      | 1.42    | 12        | 0.02    | 783    | 1.58     |
| CLINTON     | 148      | 0.30     | 17       | 0.03   | 18      | 0.04   | 142      | 0.29    | 5         | 0.01    | 165    | 0.33     |
| COLUMBIANA  | 256      | 0.52     | 42       | 0.08   | 59      | 0.12   | 236      | 0.48    | 3         | 0.01    | 298    | 0.60     |
| COSHOCTON   | 175      | 0.35     | 24       | 0.05   | 19      | 0.04   | 178      | 0.36    | 2         | 0.00    | 199    | 0.40     |
| CRAWFORD    | 246      | 0.50     | 64       | 0.13   | 31      | 0.06   | 272      | 0.55    | 7         | 0.01    | 310    | 0.63     |
| CUYAHOGA    | 7069     | 14.28    | 379      | 0.77   | 5527    | 11.16  | 1520     | 3.07    | 401       | 0.81    | 7,448  | 15.04    |
| DARKE       | 102      | 0.21     | 5        | 0.01   | 8       | 0.02   | 97       | 0.20    | 2         | 0.00    | 107    | 0.22     |
| DEFIANCE    | 214      | 0.43     | 33       | 0.07   | 30      | 0.06   | 184      | 0.37    | 33        | 0.07    | 247    | 0.50     |
| DELAWARE    | 269      | 0.54     | 23       | 0.05   | 82      | 0.17   | 198      | 0.40    | 12        | 0.02    | 292    | 0.59     |
| ERIE        | 352      | 0.71     | 34       | 0.07   | 186     | 0.38   | 190      | 0.38    | 10        | 0.02    | 386    | 0.78     |
| FAIRFIELD   | 311      | 0.63     | 45       | 0.09   | 45      | 0.09   | 301      | 0.61    | 10        | 0.02    | 356    | 0.70     |
| FAYETTE     | 207      | 0.42     | 31       | 0.09   | 39      | 0.09   | 195      | 0.39    | 4         | 0.02    | 238    | 0.72     |
| FRANKLIN    | 4870     | 9.84     | 307      | 0.62   | 3096    | 6.25   | 1858     | 3.75    | 223       | 0.45    | 5,177  | 10.46    |
| FULTON      | 58       | 0.12     | 5        | 0.02   | 4       | 0.23   | 51       | 0.10    | 8         | 0.02    | 63     | 0.13     |
| GALLIA      | 144      | 0.12     | 26       | 0.01   | 37      | 0.01   | 130      | 0.10    | 3         | 0.02    | 170    | 0.13     |
| GEAUGA      | 96       | 0.19     | 19       | 0.03   | 20      | 0.04   | 92       | 0.19    | 3         | 0.01    | 115    | 0.23     |
| GREENE      | 426      | 0.19     | 39       | 0.04   | 150     | 0.30   | 289      | 0.19    | 26        | 0.05    | 465    | 0.23     |
| GUERNSEY    | 205      | 0.41     | 34       | 0.08   | 43      | 0.09   | 193      | 0.39    | 3         | 0.03    | 239    | 0.48     |
| HAMILTON    | 3994     | 8.07     | 250      | 0.50   | 3116    | 6.29   | 1051     | 2.12    | 77        | 0.16    | 4,244  | 8.57     |
| HANCOCK     | 205      | 0.41     | 16       | 0.03   | 44      | 0.09   | 163      | 0.33    | 14        | 0.10    | 221    | 0.45     |
| HARDIN      | 169      | 0.34     | 33       | 0.03   | 9       | 0.03   | 191      | 0.39    | 2         | 0.00    | 202    | 0.43     |
| HARRISON    | 37       | 0.07     | 6        | 0.07   | 2       | 0.02   | 41       | 0.08    | 0         | 0.00    | 43     | 0.09     |
| HENRY       | 82       | 0.07     | 4        | 0.01   | 2       | 0.00   | 72       | 0.08    | 12        | 0.00    | 86     | 0.09     |
| HIGHLAND    | 197      | 0.17     | 28       | 0.01   | 10      | 0.00   | 213      | 0.13    | 2         | 0.02    | 225    | 0.17     |
| HOCKING     | 117      | 0.24     | 21       | 0.04   | 5       | 0.02   | 133      | 0.43    | 0         | 0.00    | 138    | 0.43     |
| HOLMES      | 53       | 0.24     | 6        | 0.04   | 2       |        | 57       | 0.12    | 0         | 0.00    | 59     | 0.28     |
|             | 124      | 0.11     |          | 0.01   | 10      | 0.00   | 119      | 0.12    | 9         | 0.00    | 138    |          |
| HURON       |          |          | 14<br>45 |        | 20      | 0.02   | 154      |         | 1         |         | 175    | 0.28     |
| JACKSON     | 130      | 0.26     |          | 0.09   |         | 0.04   | -        | 0.31    |           | 0.00    |        | 0.35     |
| JEFFERSON   | 258      | 0.52     | 18       | 0.04   | 141     | 0.28   | 133      | 0.27    | 2         | 0.00    | 276    | 0.56     |
| KNOX        | 135      | 0.27     | 14       | 0.03   | 8       | 0.02   | 139      | 0.28    | 2         | 0.00    | 149    | 0.30     |
| LAKE        | 689      | 1.39     | 70       | 0.14   | 257     | 0.52   | 480      | 0.97    | 22        | 0.04    | 759    | 1.53     |
| LAWRENCE    | 318      | 0.64     | 45       | 0.09   | 42      | 0.08   | 318      | 0.64    | 3         | 0.01    | 363    | 0.73     |
| LICKING     | 715      | 1.44     | 72       | 0.15   | 127     | 0.26   | 648      | 1.31    | 12        | 0.02    | 787    | 1.59     |
| LOGAN       | 170      | 0.34     | 25       | 0.05   | 32      | 0.06   | 157      | 0.32    | 6         | 0.01    | 195    | 0.39     |
| LORAIN      | 855      | 1.73     | 38       | 0.08   | 425     | 0.86   | 348      | 0.70    | 120       | 0.24    | 893    | 1.80     |
| LUCAS       | 1927     | 3.89     | 99       | 0.20   | 1212    | 2.45   | 697      | 1.41    | 117       | 0.24    | 2,026  | 4.09     |
| MADISON     | 123      | 0.25     | 15       | 0.03   | 20      | 0.04   | 110      | 0.22    | 8         | 0.02    | 138    | 0.28     |
| MAHONING    | 1058     | 2.14     | 67       | 0.14   | 734     | 1.48   | 352      | 0.71    | 39        | 0.08    | 1,125  | 2.27     |
| MARION      | 322      | 0.65     | 25       | 0.05   | 97      | 0.20   | 236      | 0.48    | 14        | 0.03    | 347    | 0.70     |
| MEDINA      | 283      | 0.57     | 27       | 0.05   | 53      | 0.11   | 248      | 0.50    | 9         | 0.02    | 310    | 0.63     |
| MEIGS       | 141      | 0.28     | 37       | 0.07   | 10      | 0.02   | 167      | 0.34    | 1         | 0.00    | 178    | 0.36     |

|              |        |       |       |      | _      | inued) |        | - 10  |       |      |        |          |
|--------------|--------|-------|-------|------|--------|--------|--------|-------|-------|------|--------|----------|
| OHIO COUNTY  | MAI    | .E    | FEMA  | LE   | BLAC   | K      | WHI    | TE    | OTHE  | R*   | COUNTY | PERCENT  |
|              | N      | %     | N     | %    | N      | %      | N      | %     | N     | %    | TOTAL  | OF TOTAL |
| MERCER       | 82     | 0.17  | 10    | 0.02 | 4      | 0.01   | 84     | 0.17  | 4     | 0.01 | 92     | 0.19     |
| MIAMI        | 276    | 0.56  | 26    | 0.05 | 42     | 0.08   | 253    | 0.51  | 7     | 0.01 | 302    | 0.61     |
| MONROE       | 47     | 0.09  | 6     | 0.01 | 2      | 0.00   | 51     | 0.10  | 0     | 0.00 | 53     | 0.11     |
| MONTGOMERY   | 2178   | 4.40  | 155   | 0.31 | 1405   | 2.84   | 879    | 1.78  | 49    | 0.10 | 2,333  | 4.71     |
| MORGAN       | 50     | 0.10  | 5     | 0.01 | 5      | 0.01   | 49     | 0.10  | 1     | 0.00 | 55     | 0.11     |
| MORROW       | 72     | 0.15  | 16    | 0.03 | 2      | 0.00   | 85     | 0.17  | 1     | 0.00 | 88     | 0.18     |
| MUSKINGUM    | 541    | 1.09  | 67    | 0.14 | 146    | 0.29   | 451    | 0.91  | 11    | 0.02 | 608    | 1.23     |
| NOBLE        | 39     | 0.08  | 8     | 0.02 | 4      | 0.01   | 42     | 0.08  | 1     | 0.00 | 47     | 0.09     |
| OTTAWA       | 77     | 0.16  | 6     | 0.01 | 8      | 0.02   | 69     | 0.14  | 6     | 0.01 | 83     | 0.17     |
| PAULDING     | 56     | 0.11  | 6     | 0.01 | 3      | 0.01   | 58     | 0.12  | 1     | 0.00 | 62     | 0.13     |
| PERRY        | 91     | 0.18  | 19    | 0.04 | 2      | 0.00   | 106    | 0.21  | 2     | 0.00 | 110    | 0.22     |
| PICKAWAY     | 207    | 0.42  | 44    | 0.09 | 35     | 0.07   | 215    | 0.43  | 1     | 0.00 | 251    | 0.51     |
| PIKE         | 63     | 0.13  | 5     | 0.01 | 1      | 0.00   | 67     | 0.14  | 0     | 0.00 | 68     | 0.14     |
| PORTAGE      | 442    | 0.89  | 45    | 0.09 | 120    | 0.24   | 360    | 0.73  | 7     | 0.01 | 487    | 0.98     |
| PREBLE       | 145    | 0.29  | 15    | 0.03 | 9      | 0.02   | 140    | 0.28  | 11    | 0.02 | 160    | 0.32     |
| PUTNAM       | 77     | 0.16  | 7     | 0.01 | 6      | 0.01   | 67     | 0.14  | 11    | 0.02 | 84     | 0.17     |
| RICHLAND     | 667    | 1.35  | 76    | 0.15 | 287    | 0.58   | 442    | 0.89  | 14    | 0.03 | 743    | 1.50     |
| ROSS         | 303    | 0.61  | 43    | 0.09 | 85     | 0.17   | 258    | 0.52  | 3     | 0.01 | 346    | 0.70     |
| SANDUSKY     | 239    | 0.48  | 27    | 0.05 | 77     | 0.16   | 165    | 0.33  | 24    | 0.05 | 266    | 0.54     |
| SCIOTO       | 672    | 1.36  | 153   | 0.31 | 214    | 0.43   | 607    | 1.23  | 4     | 0.01 | 825    | 1.67     |
| SENECA       | 206    | 0.42  | 20    | 0.04 | 55     | 0.11   | 153    | 0.31  | 18    | 0.04 | 226    | 0.46     |
| SHELBY       | 173    | 0.35  | 22    | 0.04 | 40     | 0.08   | 150    | 0.30  | 5     | 0.01 | 195    | 0.39     |
| STARK        | 1496   | 3.02  | 122   | 0.25 | 725    | 1.46   | 875    | 1.77  | 18    | 0.04 | 1,618  | 3.27     |
| SUMMIT       | 2436   | 4.92  | 210   | 0.42 | 1355   | 2.74   | 1241   | 2.51  | 50    | 0.10 | 2,646  | 5.34     |
| TRUMBULL     | 681    | 1.38  | 55    | 0.11 | 302    | 0.61   | 425    | 0.86  | 9     | 0.02 | 736    | 1.49     |
| TUSCARAWAS   | 158    | 0.32  | 20    | 0.04 | 21     | 0.04   | 148    | 0.30  | 9     | 0.02 | 178    | 0.36     |
| UNION        | 176    | 0.36  | 28    | 0.06 | 16     | 0.03   | 180    | 0.36  | 8     | 0.02 | 204    | 0.41     |
| VAN WERT     | 76     | 0.15  | 7     | 0.01 | 7      | 0.01   | 74     | 0.15  | 2     | 0.00 | 83     | 0.17     |
| VINTON       | 60     | 0.12  | 14    | 0.03 | 1      | 0.00   | 73     | 0.15  | 0     | 0.00 | 74     | 0.15     |
| WARREN       | 415    | 0.84  | 47    | 0.09 | 81     | 0.16   | 366    | 0.74  | 15    | 0.03 | 462    | 0.93     |
| WASHINGTON   | 139    | 0.28  | 13    | 0.03 | 18     | 0.04   | 130    | 0.26  | 4     | 0.01 | 152    | 0.31     |
| WAYNE        | 230    | 0.46  | 19    | 0.04 | 48     | 0.10   | 191    | 0.39  | 10    | 0.02 | 249    | 0.50     |
| WILLIAMS     | 131    | 0.26  | 13    | 0.03 | 4      | 0.01   | 132    | 0.27  | 8     | 0.02 | 144    | 0.29     |
| WOOD         | 323    | 0.65  | 38    | 0.08 | 77     | 0.16   | 240    | 0.48  | 44    | 0.09 | 361    | 0.73     |
| WYANDOT      | 104    | 0.21  | 11    | 0.02 | 9      | 0.02   | 105    | 0.21  | 1     | 0.00 | 115    | 0.23     |
| OUT-OF-STATE | 5      | 0.01  | 0     | 0.00 | 1      | 0.00   | 4      | 0.01  | o     | 0.00 | 5      | 0.01     |
| TOTAL        | 45,439 | 91.77 | 4,073 | 8.23 | 22,368 | 45.18  | 25,397 | 51.29 | 1,747 | 3.53 | 49,512 | 100.00   |

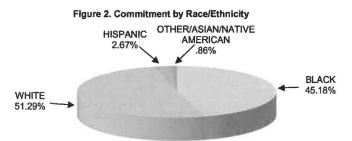
Figure 1. Counties With Largest Proportion of Inmates



 $<sup>\</sup>ensuremath{^{\star}}$  'OTHER' includes Hispanic, Asian, and Native American.

Note: The percentage for each cell is a portion of the entire inmate population. For example, the 0.29% for the 144 males in prison from Adams county is 0.29% of the total 49,512 population.

| NUMBER OF INCARCERATED OFFENDERS BY      | RACE/ETH | NICITY AND | GENDE | R - JANUARY  | 2018   |          |
|--|----------|------------|-------|--------------|--------|----------|
| RACE/ETHNICITY OF INCARCERATED OFFENDERS |          | MALE       | F     | EMALE        | GROUP  | PERCENT  |
|  | N        | % of males | N     | % of females | TOTAL  | OF TOTAL |
| Black                                    | 21338    | 46.96      | 1030  | 25.29        | 22,368 | 45.18    |
| White                                    | 22409    | 49.32      | 2988  | 73.36        | 25,397 | 51.29    |
| Hispanic                                 | 1,284    | 2.83       | 36    | 0.88         | 1,320  | 2.67     |
| White Hispanic                           | 271      | 0.60       | 16    | 0.39         | 287    | 0.58     |
| Black Hispanic                           | 46       | 0.10       | 1     | 0.02         | 47     | 0.09     |
| Other Hispanic (Race Not Specified)      | 967      | 2.13       | 19    | 0.47         | 986    | 1.99     |
| Native American                          | 76       | 0.17       | 5     | 0.12         | 81     | 0.16     |
| Asian                                    | 57       | 0.13       | 8     | 0.20         | 65     | 0.13     |
| Other                                    | 275      | 0.61       | 6     | 0.15         | 281    | 0.57     |
| TOTAL                                    | 45,439   | 100.00     | 4,073 | 100.00       | 49,512 | 100.00   |



| NUMBER OF INCARCERATED | OFFENDERS BY AGI | E AND GENDI | ER - JAI | NUARY 2018   |        |          |
|------------------------|------------------|-------------|----------|--------------|--------|----------|
| INMATE AGE             |                  | 1ALE        |          | EMALE        | AGE    | PERCENT  |
|                        | N                | % of males  | N        | % of females | TOTAL  | OF TOTAL |
| 16                     | 5                | 0.01        | 0        | 0.00         | 5      | 0.01     |
| 17                     | 26               | 0.06        | 1        | 0.02         | 27     | 0.05     |
| 18                     | 110              | 0.24        | 3        | 0.07         | 113    | 0.23     |
| 19                     | 372              | 0.82        | 12       | 0.29         | 384    | 0.78     |
| 20                     | 650              | 1.43        | 52       | 1,28         | 702    | 1.42     |
| 21 - 24                | 4498             | 9.90        | 391      | 9.60         | 4,889  | 9.87     |
| 25 - 29                | 7927             | 17.45       | 869      | 21.34        | 8,796  | 17.77    |
| 30 - 34                | 7282             | 16.03       | 848      | 20.82        | 8,130  | 16.42    |
| 35 - 39                | 6698             | 14.74       | 725      | 17.80        | 7,423  | 14.99    |
| 40 - 44                | 4863             | 10.70       | 411      | 10.09        | 5,274  | 10.65    |
| 45 - 49                | 4155             | 9.14        | 309      | 7.59         | 4,464  | 9.02     |
| 50 - 54                | 3275             | 7.21        | 224      | 5.50         | 3,499  | 7.07     |
| 55 - 59                | 2514             | 5.53        | 126      | 3.09         | 2,640  | 5.33     |
| 60 - 64                | 1572             | 3.46        | 66       | 1.62         | 1,638  | 3.31     |
| 65 - 69                | 820              | 1.80        | 21       | 0.52         | 841    | 1.70     |
| 70 - 74                | 425              | 0.94        | 7        | 0.17         | 432    | 0.87     |
| 75 - 79                | 166              | 0.37        | 5        | 0.12         | 171    | 0.35     |
| 80 AND OVER            | 81               | 0.18        | 3        | 0.07         | 84     | 0.17     |
| TOTAL                  | 45,439           | 100.00      | 4,073    | 100.00       | 49,512 | 100.00   |
| MEAN                   | 38.12            |             | 35.51    |              | 37.90  |          |
| MEDIAN                 | 36.00            |             | 34.00    |              | 36.00  |          |
| 50 AND OVER            | 8,853            | 19.48       | 452      | 11.10        | 9,305  | 18.79    |
| 17 AND UNDER           | 31               | 0.07        | 1        | 0.02         | 32     | 0.06     |
| 18 AND OVER            | 45,408           | 99.93       | 4,072    | 99.98        | 49,480 | 99.94    |

| THE ACE     | I MA                   | AGE OF IN | CARCER<br>FEM  |              |            | BY GEND      |        | RACE - JAI<br>ITE | NUARY 2 |              | ACE          | DEDATE   |
|-------------|------------------------|-----------|----------------|--------------|------------|--------------|--------|-------------------|---------|--------------|--------------|----------|
| INMATE AGE  | N MA                   | LE %      | N              | ALE          | N          | %            | N      | 11E<br>%          | N       | 1EK          | AGE<br>TOTAL | OF TOTAL |
| 16          | 5                      | 0.01      | 0              | 0.00         | 4          | 0.02         | 0      | 0.00              | 1       | 0.06         | 5            | 0.01     |
| 17          | 26                     | 0.06      | 1              | 0.02         | 24         | 0.02         | 3      | 0.00              | 0       | 0.00         | 27           | 0.05     |
| 18          | 110                    | 0.24      | 3              | 0.02         | 87         | 0.39         | 23     | 0.01              | 3       | 0.17         | 113          | 0.03     |
| 19          | 372                    | 0.82      | 12             | 0.29         | 274        | 1.22         | 95     | 0.09              | 15      | 0.17         | 384          | 0.28     |
| 20          | 650                    | 1.43      | 52             | 1.28         | 467        | 2.09         | 219    | 0.86              | 16      | 0.80         | 702          | 1.42     |
| 21          | 852                    | 1.43      | 71             | 1.74         | 590        | 2.64         | 302    | 1.19              | 31      | 1.77         | 923          | 1.86     |
| 22          | 1086                   | 2.39      | 92             | 2.26         | 709        | 3.17         | 423    | 1.19              | 46      | 2.63         | 1,178        | 2.38     |
| 23          | 1178                   | 2.59      | 110            | 2.70         | 776        | 3.47         | 469    | 1.85              | 43      | 2.46         | 1,178        | 2.60     |
| 24          | 1382                   | 3.04      | 118            | 2.70         | 883        | 3.95         | 577    | 2.27              | 40      | 2.40         | 1,500        | 3.03     |
| 25          | 1504                   | 3.31      | 156            |              | 931        |              | 678    | 2.67              | 51      | 2.29         | 1,660        | 3.35     |
| 26          | 1605                   | 3.53      | 169            | 3.83<br>4.15 | 987        | 4.16<br>4.41 | 732    | 2.88              | 55      | 3.15         | 1,774        | 3.58     |
| 27          |                        |           |                |              |            |              |        |                   |         |              | -            | -        |
|             | 1627                   | 3.58      | 189            | 4.64         | 903        | 4.04         | 845    | 3.33              | 68      | 3.89         | 1,816        | 3.67     |
| 28<br>29    | 1639                   | 3.61      | 189            | 4.64         | 910        | 4.07         | 850    |                   | 68      | 3.89         | 1,828        | 3.69     |
|             | 1552                   | 3.42      | 166            | 4.08         | 833<br>807 | 3.72         | 819    | 3.22              | 66      | 3.78<br>3.84 | 1,718        | 3.47     |
| 30          | 1577                   | 3.47      | 179            | 4.39         |            | 3.61         | 882    |                   | 67      |              | 1,756        | 3.55     |
| 31          | 1459                   | 3.21      | 172            | 4.22         | 678        | 3.03         | 899    | 3.54              | 54      | 3.09         | 1,631        | 3.29     |
| 32          | 1461                   | 3.22      | 163            | 4.00         | 649        | 2.90         | 910    | 3.58              | 65      | 3.72         | 1,624        | 3.28     |
| 33          | 1378                   | 3.03      | 177            | 4.35         | 627        | 2.80         | 870    | 3.43              | 58      | 3.32         | 1,555        | 3.14     |
| 34          | 1407                   | 3.10      | 157            | 3.85         | 626        | 2.80         | 873    | 3.44              | 65      | 3.72         | 1,564        | 3.16     |
| 35          | 1379                   | 3.03      | 152            | 3.73         | 621        | 2.78         | 867    | 3.41              | 43      | 2.46         | 1,531        | 3.09     |
| 36          | 1379                   | 3.03      | 166            | 4.08         | 623        | 2.79         | 872    | 3.43              | 50      | 2.86         | 1,545        | 3.12     |
| 37          | 1365                   | 3.00      | 129            | 3.17         | 586        | 2.62         | 846    | 3.33              | 62      | 3.55         | 1,494        | 3.02     |
| 38          | 1316                   | 2.90      | 146            | 3.58         | 590        | 2.64         | 815    | 3.21              | 57      | 3.26         | 1,462        | 2.95     |
| 39          | 1259                   | 2.77      | 132            | 3.24         | 582        | 2.60         | 762    | 3.00              | 47      | 2.69         | 1,391        | 2.81     |
| 40          | 1149                   | 2.53      | 96             | 2.36         | 543        | 2.43         | 647    | 2.55              | 55      | 3.15         | 1,245        | 2.51     |
| 41          | 986                    | 2.17      | 71             | 1.74         | 437        | 1.95         | 569    | 2.24              | 51      | 2.92         | 1,057        | 2.13     |
| 42          | 1004                   | 2.21      | 82             | 2.01         | 453        | 2.03         | 594    | 2.34              | 39      | 2.23         | 1,086        | 2.19     |
| 43          | 874                    | 1.92      | 93             | 2.28         | 405        | 1.81         | 525    | 2.07              | 37      | 2.12         | 967          | 1.95     |
| 44          | 850                    | 1.87      | 69             | 1.69         | 377        | 1.69         | 511    | 2.01              | 31      | 1.77         | 919          | 1.86     |
| 45          | 869                    | 1.91      | 75             | 1.84         | 391        | 1.75         | 522    | 2.06              | 31      | 1.77         | 944          | 1.91     |
| 46          | 944                    | 2.08      | 77             | 1.89         | 416        | 1.86         | 557    | 2.19              | 48      | 2.75         | 1,021        | 2.06     |
| 47          | 886                    | 1.95      | 60             | 1.47         | 392        | 1.75         | 527    | 2.08              | 27      | 1.55         | 946          | 1.91     |
| 48          | 759                    | 1.67      | 48             | 1.18         | 300        | 1.34         | 464    | 1.83              | 43      | 2.46         | 807          | 1.63     |
| 49          | 697                    | 1.53      | 49             | 1.20         | 311        | 1.39         | 416    | 1.64              | 19      | 1.09         | 746          | 1.51     |
| 50          | 671                    | 1.48      | 36             | 0.88         | 262        | 1.17         | 420    | 1.65              | 25      | 1.43         | 707          | 1.43     |
| 51          | 684                    | 1.51      | 61             | 1.50         | 293        | 1.31         | 427    | 1.68              | 25      | 1.43         | 745          | 1.50     |
| 52          | 656                    | 1.44      | 36             | 0.88         | 277        | 1.24         | 401    | 1.58              | 14      | 0.80         | 692          | 1.40     |
| 53          | 623                    | 1.37      | 51             | 1.25         | 241        | 1.08         | 416    | 1.64              | 17      | 0.97         | 674          | 1.36     |
| 54          | 641                    | 1.41      | 40             | 0.98         | 268        | 1.20         | 389    | 1.53              | 24      | 1.37         | 681          | 1.38     |
| 55          | 574                    | 1.26      | 30             | 0.74         | 240        | 1.07         | 337    | 1.33              | 27      | 1.55         | 604          | 1.22     |
| 56          | 525                    | 1.16      | 26             | 0.64         | 216        | 0.97         | 314    | 1.24              | 21      | 1.20         | 551          | 1.11     |
| 57          | 507                    | 1.12      | 25             | 0.61         | 224        | 1.00         | 294    | 1.16              | 14      | 0.80         | 532          | 1.07     |
| 58          | 463                    | 1.02      | 31             | 0.76         | 199        | 0.89         | 279    | 1.10              | 16      | 0.92         | 494          | 1.00     |
| 59          | 445                    | 0.98      | 14             | 0.34         | 191        | 0.85         | 248    | 0.98              | 20      | 1.14         | 459          | 0.93     |
| 60          | 405                    | 0.89      | 25             | 0.61         | 178        | 0.80         | 241    | 0.95              | 11      | 0.63         | 430          | 0.87     |
| 61          | 367                    | 0.81      | 18             | 0.44         | 158        | 0.71         | 214    | 0.84              | 13      | 0.74         | 385          | 0.78     |
| 62          | 286                    | 0.63      | 8              | 0.20         | 130        | 0.58         | 155    | 0.61              | 9       | 0.52         | 294          | 0.59     |
| 63          | 252                    | 0.55      | 8              | 0.20         | 103        | 0.46         | 152    | 0.60              | 5       | 0.29         | 260          | 0.53     |
| 64          | 262                    | 0.58      | 7              | 0.17         | 116        | 0.52         | 144    | 0.57              | 9       | 0.52         | 269          | 0.54     |
| 65          | 207                    | 0.46      | 5              | 0.12         | 87         | 0.39         | 119    | 0.47              | 6       | 0.34         | 212          | 0.43     |
| 66          | 166                    | 0.37      | 5              | 0.12         | 73         | 0.33         | 93     | 0.37              | 5       | 0.29         | 171          | 0.45     |
| 67          | 157                    | 0.35      | 5              | 0.12         | 58         | 0.33         | 101    | 0.40              | 3       | 0.17         | 162          | 0.33     |
| 68          | 153                    | 0.34      | 3              | 0.12         | 57         | 0.25         | 95     | 0.40              | 4       | 0.17         | 156          | 0.33     |
| 69          | 137                    | 0.30      | 3              | 0.07         | 33         | 0.25         | 103    | 0.37              | 4       | 0.23         | 140          | 0.32     |
| 70 AND OVER | 672                    | 1.48      | 15             | 0.37         | 172        | 0.13         | 492    | 1.94              | 23      | 1.32         | 687          | 1.39     |
| TOTAL       |                        | 100.00    | 4,073          | 100.00       | 22,368     | 100.00       | 25,397 | 100.00            | 1,747   | 100.00       | 49,512       | 100.00   |
| MEAN        | <b>45,439</b><br>38.12 | 100.00    |                | 100.00       | 36.17      | 100.00       | 39.44  | 100.00            | 37.78   | 100.00       | 37.90        | 100.00   |
| IVILAIN     | 36.00                  |           | 35.51<br>34.00 |              | 34.00      |              | 37.00  |                   | 36.00   |              | 36.00        |          |

| NUMBER O                 |        |        |       | GENDE                            | SB2) OFFE<br>R AND LEN<br>ry 2018 |     |        |       |                                |        |        |        |
|--------------------------|--------|--------|-------|----------------------------------|-----------------------------------|-----|--------|-------|--------------------------------|--------|--------|--------|
| FELONY/SENTENCE CATEGORY | MAL    | .E     | MAXIN | M, AVERA<br>1UM SEN<br>1 (IN MON | TENCE                             | FEM | ALE    |       | I, AVERA<br>UM SENT<br>(IN MON | TENCE  | TOT    | TAL*   |
|                          | N      | %      | MIN   | AVG                              | MAX                               | N   | %      | MIN   | AVG                            | MAX    | N      | %      |
| DEATH                    | 64     | 0.53   | N/A   | N/A                              | N/A                               | 1   | 0.16   | N/A   | N/A                            | N/A    | 65     | 0.51   |
| LIFE                     | 3395   | 28.15  | N/A   | N/A                              | N/A                               | 203 | 32.74  | N/A   | N/A                            | N/A    | 3,598  | 28.38  |
| FIRST                    | 5778   | 47.91  | 18.00 | 196.08                           | 3096.00                           | 228 | 36.77  | 36.00 | 163.08                         | 780.00 | 6,006  | 47.37  |
| SECOND                   | 1627   | 13.49  | 8.00  | 137.76                           | 1320.00                           | 92  | 14.84  | 24.00 | 118.25                         | 612.00 | 1,719  | 13.56  |
| THIRD                    | 909    | 7.54   | 6.00  | 112.15                           | 528.00                            | 60  | 9.68   | 9.00  | 72.02                          | 300.00 | 969    | 7.64   |
| FOURTH                   | 161    | 1.34   | 6.00  | 87.15                            | 695.00                            | 19  | 3.06   | 6.00  | 53.22                          | 126.00 | 180    | 1.42   |
| FIFTH                    | 125    | 1.04   | 3.00  | 74.65                            | 300.00                            | 17  | 2.74   | 3.00  | 34.36                          | 95.00  | 142    | 1.12   |
| TOTAL SENATE BILL 2      | 12,059 | 100.00 |       |                                  |                                   | 620 | 100.00 |       |                                |        | 12,679 | 100.00 |
| % OF TOTAL INCARCERATED  |        | 24.36  |       |                                  |                                   |     | 1.25   |       |                                |        |        | 25.61  |

<sup>\*</sup> INCLUDES 'HYBRID' COMMITMENTS WITH BOTH PRE-SB2 AND SB2 OFFENSES AND SENTENCE STRUCTURE. BASED ON AGGREGATE MINIMUM TERMS FOR CASES WITH COMBINED INDETERMINATE SENTENCES.

|                          |       |        |       |                      | FFENDER: |     |        |                  |                    | ,      |       |        |
|--------------------------|-------|--------|-------|----------------------|----------|-----|--------|------------------|--------------------|--------|-------|--------|
| FELONY/SENTENCE CATEGORY | MAI   | LE     | MAXIN | M, AVERA<br>IUM SENT | TENCE    | FEM | ALE    | 2 10 10 10 10 10 | , AVERA<br>UM SENT | ENCE   | тот   | ΓAL    |
|                          | N     | %      | MIN   | AVG                  | MAX      | N   | %      | MIN              | AVG                | MAX    | N     | %      |
| DEATH                    | 62    | 1.62   | N/A   | N/A                  | N/A      | 0   | 0.00   | N/A              | N/A                | N/A    | 62    | 1.58   |
| LIFE                     | 2168  | 56.62  | N/A   | N/A                  | N/A      | 80  | 76.92  | N/A              | N/A                | N/A    | 2,248 | 57.16  |
| FIRST                    | 1463  | 38.21  | 24.00 | 209.28               | 3876.00  | 22  | 21.15  | 60.00            | 156.32             | 840.00 | 1,485 | 37.76  |
| SECOND                   | 102   | 2.66   | 24.00 | 130.69               | 504.00   | 2   | 1.92   | 24.00            | 90.00              | 156.00 | 104   | 2.64   |
| THIRD INDETERMINATE      | 4     | 0.10   | 42.00 | 145.50               | 180.00   | 0   | 0.00   | N/A              | N/A                | N/A    | 4     | 0.10   |
| THIRD DETERMINATE        | 21    | 0.55   | 18.00 | 149.43               | 360.00   | 0   | 0.00   | N/A              | N/A                | N/A    | 21    | 0.53   |
| FOURTH INDETERMINATE     | 5     | 0.13   | 24.00 | 46.80                | 90.00    | 0   | 0.00   | N/A              | N/A                | N/A    | 5     | 0.13   |
| FOURTH DETERMINATE       | 4     | 0.10   | 22.00 | 90.99                | 192.00   | 0   | 0.00   | N/A              | N/A                | N/A    | 4     | 0.10   |
| TOTAL PRE-SB2            | 3,829 | 100.00 |       |                      |          | 104 | 100.00 |                  |                    |        | 3,933 | 100.00 |
| % OF TOTAL INCARCERATED  |       | 7.73   |       |                      |          |     | 0.21   |                  |                    |        |       | 7.94   |

<sup>\*\*</sup> FOR INDEFINITE SENTENCE TERMS, THE MINIMUM, AVERAGE AND MAXIMUM VALUES REFER TO THE DISTRIBUTION OF THE AGGREGATE MINIMUM SENTENCE.

|                          |        |        |       |                                   | FENDERS,<br>R AND LEN |       |        |       |                                | ,      |        |        |
|--------------------------|--------|--------|-------|-----------------------------------|-----------------------|-------|--------|-------|--------------------------------|--------|--------|--------|
| FELONY/SENTENCE CATEGORY | MA     | LE     | MAXIN | M, AVERA<br>IUM SENT<br>I (IN MON | TENCE                 | FEM   | ALE    |       | I, AVERA<br>JM SENT<br>(IN MON | ENCE   | TOTA   | /L***  |
|                          | N      | %      | MIN   | AVG                               | MAX                   | N     | %      | MIN   | AVG                            | MAX    | N      | %      |
| DEATH                    | 11     | 0.04   | N/A   | N/A                               | N/A                   | 0     | 0.00   | N/A   | N/A                            | N/A    | 11     | 0.03   |
| LIFE                     | 1274   | 4.31   | N/A   | N/A                               | N/A                   | 70    | 2.09   | N/A   | N/A                            | N/A    | 1,344  | 4.09   |
| FIRST                    | 6996   | 23.67  | 12.00 | 107.81                            | 1932.00               | 546   | 16.30  | 36.00 | 83.47                          | 492.00 | 7,542  | 22.92  |
| SECOND                   | 8981   | 30.39  | 9.00  | 63.30                             | 672.00                | 882   | 26.34  | 24.00 | 58.62                          | 780.00 | 9,863  | 29.98  |
| THIRD                    | 7850   | 26.56  | 2.00  | 38.74                             | 360.00                | 1006  | 30.04  | 2.00  | 33.70                          | 216.00 | 8,856  | 26.92  |
| FOURTH                   | 2741   | 9.28   | 5.00  | 23.14                             | 276.00                | 410   | 12.24  | 2.00  | 21.88                          | 104.00 | 3,151  | 9.58   |
| FIFTH                    | 1698   | 5.75   | 2.00  | 18.21                             | 192.00                | 435   | 12.99  | 3.00  | 17.91                          | 120.00 | 2,133  | 6.48   |
| TOTAL HB86               | 29,551 | 100.00 |       |                                   |                       | 3,349 | 100.00 |       |                                |        | 32,900 | 100.00 |
| % OF TOTAL INCARCERATED  |        | 59.68  |       |                                   |                       |       | 6.76   |       |                                |        |        | 66.45  |

<sup>\*\*\*</sup> INCLUDES 'HYBRID' COMMITMENTS WITH BOTH PRE-HB86 AND HB86 OFFENSES AND SENTENCE STRUCTURE.

| FELONY/SENTENCE CATEGORY | MAI    | _E     | MINIMUM, AVERAGE AND MAXIMUM SENTENCE TERM (IN MONTHS) |        |         | FEM   | ALE    | MAXIM | IUM, AVERAGE AND<br>IMUM SENTENCE<br>RM (IN MONTHS) |        | TOT    | AL     |
|--------------------------|--------|--------|--|--------|---------|-------|--------|-------|---|--------|--------|--------|
|                          | N      | %      | MIN  | AVG    | MAX     | N     | %      | MIN   | AVG   | MAX    | N      | %      |
| LIFE/DEATH               | 6974   | 15.35  | N/A  | N/A    | N/A     | 354   | 8.69   | N/A   | N/A   | N/A    | 7,328  | 14.80  |
| FIRST                    | 14237  | 31.33  | 12.00  | 154.06 | 3876.00 | 796   | 19.54  | 36.00 | 108.29  | 840.00 | 15,033 | 30.36  |
| SECOND                   | 10710  | 23.57  | 8.00   | 75.25  | 1320.00 | 976   | 23.96  | 24.00 | 64.30   | 780.00 | 11,686 | 23.60  |
| THIRD                    | 8784   | 19.33  | 2.00   | 46.60  | 528.00  | 1066  | 26.17  | 2.00  | 35.86   | 300.00 | 9,850  | 19.89  |
| FOURTH                   | 2911   | 6.41   | 5.00   | 26.76  | 695.00  | 429   | 10.53  | 2.00  | 23.27   | 126.00 | 3,340  | 6.75   |
| FIFTH                    | 1823   | 4.01   | 2.00   | 22.08  | 300.00  | 452   | 11.10  | 3.00  | 18.53   | 120.00 | 2,275  | 4.59   |
| TOTAL POPULATION         | 45,439 | 100.00 |  |        |         | 4.073 | 100.00 |       |   |        | 49,512 | 100.00 |

#### JANUARY 2018 NUMBER OF INCARCERATED OFFENDERS BY MOST SERIOUS COMMITMENT OFFENSE Sorted by Gender and Sentencing Code MOST SERIOUS OFFENSE\* Ohio Revised | PRE-SB2 PRE-SB2 SB2 **HB86** DEPT. % OF SB2 **HB86** Code (O.R.C.) MALE MALE MALE FEMALE FEMALE FEMALE TOTAL TOTAL CRIMES AGAINST PERSONS (EXCLUDING SEX OFFENSES) 2.531 6,636 11,022 88 428 1.021 21,726 43.RF ABDUCTION 2905 02 16 123 0 0 0 140 .28 ATT ABDUCTION .04 18 AGGRAVATED ARSON 2909.02 163 29 249 .50 ATT AGGRAVATED ARSON V 16 n 28 OF AGGRAVATED ASSAULT 25 2903.12 173 0 205 .41 AGGRAVATED MENACING 2903.21/.211 0 25 AGGRAVATED MURDER V 2903.01 1228 1147 406 44 87 29 2,941 5.94 ATT AGGRAVATED MURDER 69 48 17 0 137 .28 AGGRAVATED MURDER ORCA 0 .00 AGGRAVATED RIOT 2917.02 0 0 .01 AGGRAVATED VEHICULAR ASSAULT 2903.08 0 22 171 0 39 235 .47 AGGRAVATED VEHICULAR HOMICIDE 53 2903.06 211 21 .73 0 362 ASSAULT 2903.13 131 CHILD ENDANGERMENT V\*\*\* 2919.22 27 205 10 93 337 .68 0 CHILD STEALING 2901.33 0 0 .00 CONTAMINATING SUBSTANCE FOR HUMAN CONSUMPTION 2927.24 .00 DOMESTIC VIOLENCE 2919.25 0 16 657 0 0 16 689 1.39 EXTORTION V 2905.11 0 12 0 0 0 13 .03 FAILURE TO PROVIDE FOR IMPAIRED PERSON 2903.16 .00 **FELONIOUS ASSAULT** 2903.11 35 568 2279 22 153 3,058 6.18 ATT FELONIOUS ASSAULT 16 270 n 27 317 64 FIRST DEGREE MURDER ORC1 27 2901.01 .05 27 INVOLUNTARY MANSLAUGHTER 664 124 2903.04 2.98 KIDNAPPING 2905.01 107 326 331 0 10 21 795 1.61 MAKING TERRORISTIC THREATS 2909.23 0 .00 663 1458 543 35 MURDER 2903.02 30 2,843 5.74 ATT MURDER 38 240 170 0 468 .95 MURDER ORC1 2901.05 12 a 0 Ω 0 12 .02 MURDER ORC2 2929.04 .01 MURDER OF PEACE OFFICER 2901.04 .01 NONSUPPORT DEPENDENTS 2919 21 0 43 66 n 120 24 PATIENT ABUSE OR NEGLECT 2903.34 .00 0 0 0 PERMIT CHILD ABUSE 2903.15 .01 TRAFFICKING IN PERSONS 2905.32 0 18 0 24 .05 VOLUNTARY MANSLAUGHTER 2903.03 265 17 30 167 16 496 1.00 ATT VOLUNTARY MANSLAUGHTER .02 **ROBBERY OFFENSES** 205 1.776 4.205 55 301 6.543 13.21 AGGRAVATED ROBBERY 2911.01 170 1491 2149 45 97 3.953 7.98 ATTEMPTED AGGRAVATED ROBBERY 64 .13 13 0 ARMED ROBBERY ORC1 2901.13 0 0 0 .02 ROBBERY ('ATTEMPTS' INCLUDED) 21 272 2.012 0 10 203 2.518 5.09 2nd Degree Felony 2911.02 20 229 1465 119 0 1,842 3.72 3rd Degree Felony 1.26 4th Degree Felony V\*\* 2911.02 38 0 49 .10 0 UNARMED ROBBERY ORC1 2901.12 V 0 0 .00 SEX OFFENSES 7,827 3,291 ABDUCTION FOR IMMORAL PURPOSES 2901.31 0 0 0 .00 COMPEL PROSTITUTION 2907.21 O 11 0 17 03 DISSEMINATING MATTER HARMFUL TO JUVENILES 2907.31 .01 FAILURE NOTIFY CHANGE ADDRESS - SEX OFFENDER 30 319 356 .72 2950.05 FAILURE TO REGISTER SEX OFFENSE 2950.04 0 40 n 50 10 FAILURE TO VERIFY ADDRESS - SEX OFFENDER 75 2950.06 0 0 82 .17 FELONIOUS SEXUAL PENETRATION 2907.12 122 126

2907.05

2907.07

2907.32

2907.22

2907.09

2907.03

2850.99

2907.24

2907.04

2907.08

2911.11

2911.12

2911.12

2911.12

V

a

0

0

0

31

0

11

0

27

231

131

2523

106

172

82

530

19

358

127

11

0

900

49

0

148

14

18

396

347

1348

118

317

249

11

4.106

815

28

3,263

2080

1001

174

0

28

6

0

0

43

0

355

193

125

37

645

35

489

,844

278

503

5

348

14

5,767

1,547

4,159

2,667

1,261

223

61

9

.01

1.30

.07

.99

02

.01

.56

1.02

.02

.01

.01

.70

.03

00

11.65

3.12

8,40

5.38

2.55

.45

.12

FOR SOME CRIMES AGAINST PERSONS, SEX OFFENSES AND AGGRAVATED BURGLARY, ATTEMPTED OFFENSES ARE REPORTED SEPARATELY. FOR OTHER CRIMES, ATTEMPTED OFFENSES ARE INCLUDED IN THE PRIMARY CATEGORIES.

ATT FELONIOUS SEXUAL PENETRATION

SEX OFFENDER REGISTRATION PENALTIES

UNLAWFUL SEXUAL CONDUCT WITH MINOR

ATT UNLAWFUL SEXUAL CONDUCT WITH MINOR

ATTEMPTED AGGRAVATED BURGLARY

SOLICITING YOUTH /SOLICIT WITH HIV

BURGLARY ( 'ATTEMPTS' INCLUDED)

2nd Degree Felony

3rd Degree Felony

4th Degree Felony

GROSS SEXUAL IMPOSITION

PROMOTING PROSTITUTION

PANDERING OBSCENITY

PUBLIC INDECENCY

SEXUAL BATTERY

ATT SEXUAL BATTERY

BURGLARY OFFENSES

AGGRAVATED BURGLARY

IMPORTUNING

RAPE

ATT RAPE

VOYEURISM

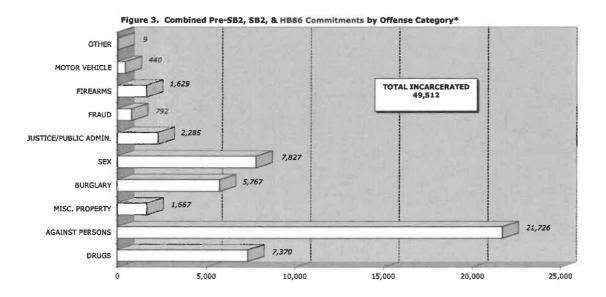
<sup>\*\* &#</sup>x27;V' SIGNIFIES A CRIME OF VIOLENCE IN ACCORDANCE WITH O.R.C. 2901.01 (A)(9)(a).
\*\*\* ONLY SOME ARE VIOLENT.

### JANUARY 2018 NUMBER OF INCARCERATED OFFENDERS BY MOST SERIOUS COMMITMENT OFFENSE

#### Sorted by Gender and Sentencing Code

| MOST SERIOUS OFFENSE*                              | **   | Ohio Revised<br>Code (O.R.C.) | PRE-SB2<br>MALE | SB2<br>MALE | HB86<br>MALE | PRE-SB2<br>FEMALE |    | HB86<br>FEMALE | DEPT.<br>TOTAL | % OF<br>TOTAL |
|--|------|-------------------------------|-----------------|-------------|--------------|-------------------|----|----------------|----------------|---------------|
| PROPERTY OFFENSES                                  |      |                               | 4               | 110         | 1,249        | 0                 | 23 | 281            | 1,667          | 3.3           |
| ARSON  | V    | 2909.03                       | 1               | 1           | 22           | 0                 | 0  | 1              | 25             | .0            |
| BREAKING AND ENTERING                              |      | 2911.13                       | 0               | 16          | 171          | 0                 | 0  | 11             | 198            | .4            |
| RECEIVING STOLEN PROPERTY                          |      | 2913.51                       | 2               | 19          | 323          | 0                 | 1  | 48             | 393            | .7            |
| SAFECRACKING                                       |      | 2911.31                       | 0               | 5           | 22           | 0                 | 0  | 3              | 30             | .0            |
| TAMPERING WITH COIN MACHINE                        |      | 2911.32                       | 0               | 0           | 4            | 0                 | 0  | 0              | 4              | .0            |
| THEFT (FELONY)                                     |      | 2913.02                       | 1               | 65          | 667          | 0                 | 21 | 214            | 968            | 1.9           |
| UNAUTHORIZED USE OF TELECOMM IT PROPERTY           |      | 2913.04                       | 0               | 0           | 1            | 0                 | 0  | 1              | 2              | .0            |
| UNAUTHORIZED USE OF VEHICLE                        |      | 2913.03                       | 0               | 0           | 6            | 0                 | 0  | 1              | 7              | .0            |
| VANDALISM  |      | 2909.05                       | 0               | 4           | 32           | 0                 | 1  | 2              | 39             | .0            |
| VEHICULAR VANDALISM                                |      | 2909.09                       | 0               | 0           | 1            | 0                 | 0  | 0              | 1              | .0            |
| DRUG OFFENSES                                      |      |                               | 7               | 586         | 5,697        | 0                 | 60 | 1,020          | 7,370          | 14.8          |
| ABUSING HARMFUL INTOXICANTS                        |      | 2925.31                       | 0               | 0           | 1            | 0                 | 0  | 2              | 3              | .0            |
| CORRUPTION OF ANOTHER WITH DRUGS                   |      | 2925.02                       | 1               | 6           | 104          | 0                 | 0  | 35             | 146            | .2            |
| COUNTERFEIT CONTROLLED SUBSTANCE OFFENSE           |      | 2925.37                       | 0               | 3           | 4            | 0                 | 0  | 3              | 10             | .0            |
| DECEPTION TO OBTAIN DRUG                           |      | 2925.22                       | 0               | 4           | 13           | 0                 | 3  | 17             | 37             | .0            |
| DRUG LAW PHARMACY VIOLATION                        |      | 4729.51                       | 0               | 0           | 3            | 0                 | 0  | 3              | 6              | .0            |
| DRUG POSSESSION                                    |      | 2925.11                       | 0               | 200         | 2060         | 0                 | 20 | 408            | 2,688          | 5.4           |
| FUNDING DRUG TRAFFICKING                           |      | 2925.05                       | 0               | 1           | 2            | 0                 | 0  | 4              | 7              | .0            |
| ILLEGAL MANUFACTURE OF DRUGS                       |      | 2925.04                       | 0               | 39          | 1080         | 0                 | 6  | 232            | 1,357          | 2.7           |
| ILLEGAL PROCESSING OF DRUG DOCUMENT                |      | 2925.23                       | 0               | 1           | 3            | 0                 | 1  | 3              | 8              | .0.           |
| PERMIT DRUG ABUSE                                  |      | 2925.13                       | 0               | 0           | 3            | 0                 | 1  | 3              | 7              | .0            |
| TAMPERING WITH DRUGS                               |      | 2925.24                       | 0               | 0           | 3            | 0                 | 0  | 1              | 4              | .0            |
| THEFT OF DRUGS                                     |      | 2925.21                       | 1               | 0           | 0            | 0                 | 0  | 0              | 1              | .0            |
| TRAFFICKING IN DRUGS                               |      | 2925.03                       | 5               | 332         | 2421         | 0                 | 29 | 309            | 3,096          | 6.2           |
| MOTOR VEHICLE OFFENSES                             |      | 1                             | 0               | 20          | 391          | 0                 | 0  | 29             | 440            | .81           |
| DRIVING UNDER LIFETIME SUSPENSION                  |      | 4510.18                       | 0               | 0           | 1            | 0                 | 0  | 0              | 1              | .00           |
| FAILURE TO STOP MV AFTER ACCIDENT                  |      | 4549.02                       | 0               | 0           | 13           | 0                 | 0  | 3              | 16             | .0:           |
| OPERATING VEHICLE UNDER INFLUENCE                  |      | 4511.19                       | 0               | 20          | 377          | 0                 | 0  | 26             | 423            | .85           |
| FRAUD OFFENSES                                     | _    | 4011.10                       | 8               | 137         | 516          | 0                 | 12 | 119            | 792            | 1.60          |
| CRIMINAL SIMULATION                                |      | 2913.32                       | 0               | 0           | 1            | 0                 | 0  | 0              | 1              | .00           |
| DEFRAUD CREDITOR                                   | _    | 2913.45                       | 0               | 0           | 1            | 0                 | 0  | 0              | 1              | .00           |
| ENGAGING IN CRIMINAL ACTIVITY                      |      | 2923.32                       | 5               | 119         | 385          | 0                 | 9  | 72             | 590            | 1.19          |
| FORGERY  | _    | 2913.31                       | 1               | 12          | 85           | 0                 | 2  | 33             | 133            | .2            |
| ILLEGAL USE OF FOOD STAMPS                         | _    | -                             | 0               | 0           | 4            | 0                 | 0  | 0              | 4              | .01           |
| MEDICAID FRAUD                                     | _    | 2913.46                       | 1               | 0           | 0            | 0                 | 0  | 1              | 2              | .00           |
| - C. ANDREWELL CO. L. ANDREWS CO.                  |      | 2913.40                       |                 |             |              |                   |    |                |                |               |
| MISUSE OF CREDIT CARD                              | _    | 2913.21                       | 0               | 0           | 10           | 0                 | 0  | 11             | 21             | .04           |
| MONEY LAUNDERING                                   |      | 1315.55                       | 0               | 0           | 5            | 0                 | 0  | 0              | 5              | .01           |
| PASSING BAD CHECKS                                 |      | 2913.11                       | 1               | 3           | 12           | 0                 | 0  | 0              | 16             | .03           |
| SECURE WRITINGS BY DECEPTION                       |      | 2913.43                       | 0               | 0           | 0            | 0                 | 1  | 0              | 1              | .00           |
| SECURITIES FRAUD                                   |      | 1707.44                       | 0               | 3           | 4            | 0                 | 0  | 0              | 7              | .0            |
| TELECOMMUNICATION FRAUD                            |      | 2913.05                       | 0               | 0           | 9            | 0                 | 0  | 2              | 11             | .02           |
| FIREARM AND RELATED OFFENSES                       |      |                               | 3               | 71          | 1,512        | 0                 | 1  | 42             | 1,629          | 3.29          |
| CARRY CONCEALED WEAPON                             |      | 2923.12                       | 1               | 3           | 93           | 0                 | 0  | 4              | 101            | .20           |
| FIREARMS SPECIFICATION                             |      | 2941.14                       | 0               | 0           | 12           | 0                 | 0  | 0              | 12             | .02           |
| HAVING WEAPON WHILE UNDER DISABILITY               |      | 2923.13                       | 2               | 42          | 1125         | 0                 | 1  | 17             | 1,187          | 2.40          |
| POSSESSION OF CRIMINAL TOOLS                       |      | 2923.24                       | 0               | 2           | 14           | 0                 | 0  | 3              | 19             | .04           |
| UNLAWFUL POSSESSION /HANDLE /DISCHARGE /OF FIREARM | V*** | 2923,16/,161                  | 0               | 23          | 265          | 0                 | 0  | 17             | 305            | .62           |
| UNLAWFUL POSSESSION OF ORDNANCE                    |      | 2923.17                       | 0               | 1           | 3            | 0                 | 0  | 1              | 5              | .01           |
| OFFENSES AGAINST JUSTICE/PUBLIC ADMINISTRATION     |      |                               | 2               | 147         | 1,764        | 0                 | 16 | 356            | 2,285          | 4.62          |
| ARSON REGISTRATION OFFENSE                         |      | 2909.15                       | 0               | 0           | 1            | 0                 | 0  | 0              | 1              | .00           |
| BRIBERY  |      | 2921.02                       | 0               | 2           | 6            | 0                 | 0  | 0              | 8              | .02           |
| CASINO GAMING OFFENSE                              |      | 3772.99                       | 0               | 0           | 2            | 0                 | 0  | 0              | 2              | .00           |
| DISRUPTING PUBLIC SERVICE                          |      | 2909.04                       | 0               | 2           | 10           | 0                 | 0  | 1              | 13             | .03           |
| ESCAPE   | V    | 2921.34                       | 2               | 55          | 268          | 0                 | 1  | 49             | 375            | .76           |
| HARRASSMENT BY INMATE                              |      | 2921.38                       | 0               | 1           | 11           | 0                 | 0  | 8              | 20             | .04           |
| ILLEGAL WEAPONS IN CORRECTION FACILITY             |      | 2921.38                       | 0               | 4           | 178          | 0                 | 3  | 82             | 267            | .54           |
| IMPERSONATING OFFICER                              |      | 2921.51                       | 0               | 1           | 2            | 0                 | 0  | 0              | 3              | .01           |

| NUMBER OF INCA                                 | RCERATED OF | JANUARY 20<br>FENDERS BY MO   |                 | JS COMM     | ITMENT       | OFFENSE           |               |                |                |               |
|--|-------------|-------------------------------|-----------------|-------------|--------------|-------------------|---------------|----------------|----------------|---------------|
|  | Sorted by   | Gender and Se                 | entencing C     | ode         |              |                   |               |                |                |               |
| MOST SERIOUS OFFENSE*                          | **          | Ohio Revised<br>Code (O.R.C.) | PRE-SB2<br>MALE | SB2<br>MALE | HB86<br>MALE | PRE-SB2<br>FEMALE | SB2<br>FEMALE | HB86<br>FEMALE | DEPT.<br>TOTAL | % OF<br>TOTAL |
| OFFENSES AGAINST JUSTICE/PUBLIC ADMINISTRATION | I - CONT'D  |                               |                 |             |              |                   |               |                |                |               |
| INCITING TO VIOLENCE                           | V           | 2917.01                       | 0               | 0           | 0            | 0                 | 0             | 1              | 1              | .00           |
| INDUCING PANIC                                 | V           | 2917.31                       | 0               | 0           | 12           | 0                 | 0             | 0              | 12             | .02           |
| INTERFERE WITH CUSTODY                         |             | 2919.23                       | 0               | 0           | 1            | 0                 | 0             | 0              | 1              | .00           |
| INTIMIDATION                                   | V           | 2921.03                       | 0               | 2           | 17           | 0                 | 0             | 2              | 21             | .04           |
| INTIMIDATION OF CRIME VICTIM OR WITNESS        | V           | 2921.04                       | 0               | 4           | 22           | 0                 | 0             | 5              | 31             | .06           |
| OBSTRUCTING JUSTICE                            |             | 2921.32                       | 0               | 1           | 18           | 0                 | 1             | 7              | 27             | .05           |
| OBSTRUCTING OFFICIAL BUSINESS                  |             | 2921.31                       | 0               | 0           | 14           | 0                 | 0             | 0              | 14             | .03           |
| OPEN BURNING OR DUMPING                        |             | 3734.03                       | 0               | 0           | 1            | 0                 | 0             | 0              | 1              | .00           |
| PARTICIPATING IN CRIMINAL GANG                 |             | 2923.42                       | 0               | 5           | 71           | 0                 | 0             | 1              | 77             | .16           |
| PERJURY  |             | 2921.11                       | 0               | 0           | 1            | 0                 | 0             | 2              | 3              | .01           |
| RECOGNIZANCE VIOLATION                         |             | 2937.29/.99                   | 0               | 4           | 78           | 0                 | 0             | 22             | 104            | .21           |
| RESISTING ARREST /FAILURE TO COMPLY            |             | 2921.33/.331                  | 0               | 30          | 608          | 0                 | 1             | 43             | 682            | 1.38          |
| RETALIATION                                    |             | 2921.05                       | 0               | 4           | 21           | 0                 | 0             | 4              | 29             | .06           |
| TAKING IDENTITY OF ANOTHER                     |             | 2913.49                       | 0               | 6           | 30           | 0                 | 2             | 26             | 64             | .13           |
| TAMPERING WITH EVIDENCE                        |             | 2921.12                       | 0               | 20          | 290          | 0                 | 4             | 88             | 402            | .81           |
| TAMPERING WITH RECORDS                         |             | 2913.42                       | 0               | 3           | 31           | 0                 | 1             | 10             | 45             | .09           |
| TELECOMMUNICATIONS HARRASSMENT                 |             | 2917.21                       | 0               | 0           | 3            | 0                 | 0             | 0              | 3              | .01           |
| THEFT IN OFFICE                                |             | 2921.41                       | 0               | 1           | 0            | 0                 | 3             | 1              | 5              | .01           |
| VIOLATION OF PROTECT ORDER                     |             | 2919.27                       | 0               | 1           | 68           | 0                 | 0             | 4              | 73             | .15           |
| VIOLATION OF VENDOR TAX PAYMENT                |             | 5739.12                       | 0               | 1           | 0            | 0                 | 0             | 0              | 1              | .00           |
| OTHER FELONY OFFENSES                          |             |                               | 1               | 4           | 3            | 0                 | 0             | 1              | 9              | .02           |
| ABUSE OF CORPSE                                |             | 2927.01                       | 0               | 0           | 0            | 0                 | 0             | 1              | 1              | .00           |
| COMPLICITY                                     |             | 2923.03                       | 0               | 1           | 0            | 0                 | 0             | 0              | 1              | .00           |
| CONSPIRACY                                     |             | 2923.01                       | 1               | 2           | 0            | 0                 | 0             | 0              | 3              | .01           |
| ILLEGAL HAZARD WASTE DISPOSAL                  |             | 3734.02                       | 0               | 0           | 1            | 0                 | 0             | 0              | 1              | .00           |
| ILLEGAL TRANSPORTATION OF SCRAP TIRES          |             | 3734.83                       | 0               | 0           | 2            | 0                 | 0             | 0              | 2              | .00           |
| PROHIBITIONS CONCERNING COMPANION ANIMALS      |             | 959.131                       | 0               | 1           | 0            | 0                 | 0             | 0              | 1              | :00           |
| TOTAL FELONY OFFENSES                          |             | A                             | 3,829           | 12,059      | 29,551       | 104               | 620           | 3,349          | 49,512         | 100.00        |



### COMPARISON OF CENSUS YEARS 2018, 2017, 2016, 2013, & 2009

| CENSUS DATE  | 1/1/2018 | 1/1/2017 | 1/1/2016 | 1/1/2013 | 1/1/2009 |
|--|----------|----------|----------|----------|----------|
| OHIO COUNTIES WITH THE HIGHEST NUMBER OF COMMITTED INMATES | n=49,512 | n=50,362 | n=50,515 | n=49,820 | n=50,655 |
| Cuyahoga   | 15.04    | 15.08    | 15.44    | 17,48    | 18.34    |
| Franklin   | 10.46    | 10.24    | 10.42    | 10.54    | 9.70     |
| Hamilton   | 8.57     | 8,62     | 8.64     | 9.82     | 10.05    |
| Summit   | 5.34     | 5.62     | 5.68     | 5,53     | 5,01     |
| Montgomery   | 4,71     | 4.81     | 4.73     | 5.06     | 5.55     |
| Lucas  | 4.09     | 4.20     | 3.97     | 3.90     | 4.30     |
| All Others   | 51.78    | 51.44    | 51.10    | 47.68    | 47.05    |
| TOTAL*   | 100.00   | 100.00   | 100.00   | 100.00   | 100.00   |
| RACE/ETHNICITY OF INCARCERATED OFFENDERS                   |          |          |          |          |          |
| Black  | 45.18    | 44.43    | 44.33    | 46.13    | 48.08    |
| White  | 51.29    | 52.32    | 52.59    | 50.60    | 49.37    |
| Hispanic   | 2.67     | 2.52     | 2,45     | 2.61     | 1.86     |
| White Hispanic   | 0.58     | 0.72     | 0.74     | 1.29     | 1.51     |
| Black Hispanic   | 0.09     | 0.12     | 0.11     | 0.15     | 0.06     |
| Other Hispanic (Race Not Specified)                        | 1.99     | 1.68     | 1.60     | 1.17     | 0.30     |
| Native American  | 0.16     | 0.13     | 0.12     | 0.13     | 0.12     |
| Asian  |          |          |          |          |          |
|  | 0.13     | 0.14     | 0.15     | 0.16     | 0.16     |
| Other  | 0.57     | 0.45     | 0.36     | 0.37     | 0.41     |
| TOTAL*  AGE OF INCARCERATED OFFENDERS                      | 100.00   | 100.00   | 100.00   | 100.00   | 100.00   |
|  |          |          |          |          |          |
| 15-19  | 1.07     | 0.95     | 1.10     | 1.61     | 2.27     |
| 20-24  | 11.29    | 12.06    | 13.33    | 15.76    | 16.10    |
| 25-29  | 17.77    | 18.03    | 17.86    | 17.66    | 18.93    |
| 30-34  | 16.42    | 16.43    | 16.25    | 16.37    | 15.65    |
| 35-39  | 14.99    | 14.68    | 14.00    | 12.78    | 13.37    |
| 40-44  | 10.65    | 10.59    | 10.88    | 10.98    | 11.22    |
| 45-49  | 9.02     | 8.95     | 8.96     | 9.10     | 9.64     |
| 50-54  | 7.07     | 7.10     | 6.98     | 7.18     | 6.30     |
| 55-59  | 5.33     | 5.33     | 5.20     | 4.29     | 3.42     |
| 60 And Over  | 6.39     | 5.89     | 5.43     | 4.28     | 3,11     |
| TOTAL*   | 100.00   | 100.00   | 100.00   | 100.00   | 100.00   |
| MEAN AGE   | 37.90    | 37.63    | 37.28    | 36.35    | 35.50    |
| MEDIAN AGE   | 36.00    | 35.00    | 35.00    | 34.00    | 33.00    |
| MOST SERIOUS COMMITMENT OFFENSE TYPE                       |          |          |          |          |          |
| Crimes Against Persons (Sex Offenses Not Included)         | 43.88    | 42.79    | 43.03    | 43.51    | 41.07    |
| Sex Offenses   | 15.80    | 15.70    | 15.59    | 14.88    | 14.64    |
| Drug Offenses  | 14.89    | 15.64    | 15.40    | 14.25    | 16.81    |
| Burglary Offenses  | 11.65    | 12.09    | 12.16    | 12.34    | 9.85     |
| Against Justice/Public Administration                      | 4.62     | 4.35     | 4.15     | 4.49     | 5.75     |
| Property Offenses  | 3.37     | 3.83     | 4.23     | 4.84     | 5.98     |
| Firearm Offenses   | 3.29     | 3.07     | 3.93     | 3.96     | 3.63     |
| Fraud Offenses   | 1.60     | 1.69     | 0.60     | 0.62     | 1.05     |
| Motor Vehicle Offenses                                     | 0.89     | 0.81     | 0.88     | 1.03     | 1.15     |
| Miscellaneous  | 0.02     | 0.03     | 0.03     | 0.07     | 0.07     |
| TOTAL*   | 100.00   | 100.00   | 100.00   | 100.00   | 100.00   |

<sup>\*</sup> There is minor rounding error in some of the calculations